Cybersecurity Critical Path

How to Fast Track your Security Operations







About

- Matt Morton, CISM, CGEIT, CISSP
 - Consultant, Vantage Technology Consulting Group
 - CISO and experienced IT leader





Current State

- Survey Microsoft/Marsh
- NASCIO #1 IT Issue 2015-2019
- CIO Magazine #1 Issue for CIO's 2019, 2018
 - Also top investment priority in same time period
- EDUCAUSE Cybersecurity #1 IT Issue 2019-2016, 2008
- Society of Information Management Professionals (SIM) 2018 -Cyber at the top of survey results



Declining Confidence in Results Microsoft/Marsh 2019

- 79% of respondents ranked cyber risk as a top five concern for their organization, up from 62% in 2017.
- Those saying they had "no confidence" increased:
- From 9% to 18% for understanding and assessing cyber risks.
- From 12% to 19% for preventing cyber threats.
- From 15% to 22% for responding to and recovering from cyber events.



Rising Incidents

- Two-thirds of cyberattacks affect businesses with fewer than 1000 employees
 - 2018 Verizon Data Breach Report
- The average cost of these cyber incidents is 1.43 million
 - Ponemon Institute 2018 State of Cybersecurity in SMBs 2018
- Only 17% of these businesses have a cybersecurity incident response plan
 - Better Business Bureau "State of Cybersecurity" Report 2017



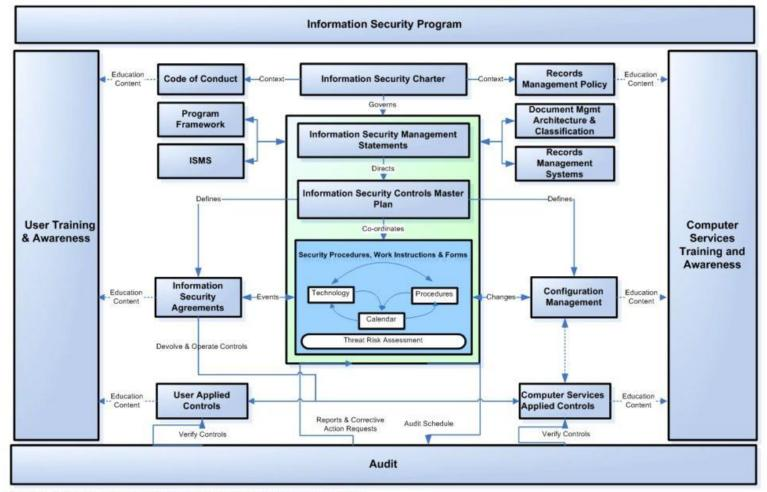
Annual Spend

Market Segment	2017	2018	2019	
Application Security	2,434	2,742	3,003	
Cloud Security	185	304	459	
Data Security	2,563	3,063	3,524	
Identity Access Management	8,823	9,768	10,578	
Infrastructure Protection	12,583	14,106	15,337	
Integrated Risk Management	3,949	4,347	4,712	
Network Security Equipment	10,911	12,427	13,321	
Other Information Security Software	1,832	2,079	2,285	
Security Services	52,315	58,920	64,237	
Consumer Security Software	5,948	6,395	6,661	
Total	101,544	114,152	124,116	
		5.8%	4.1%	

In millions \$USD Source: Gartner (August 2018)



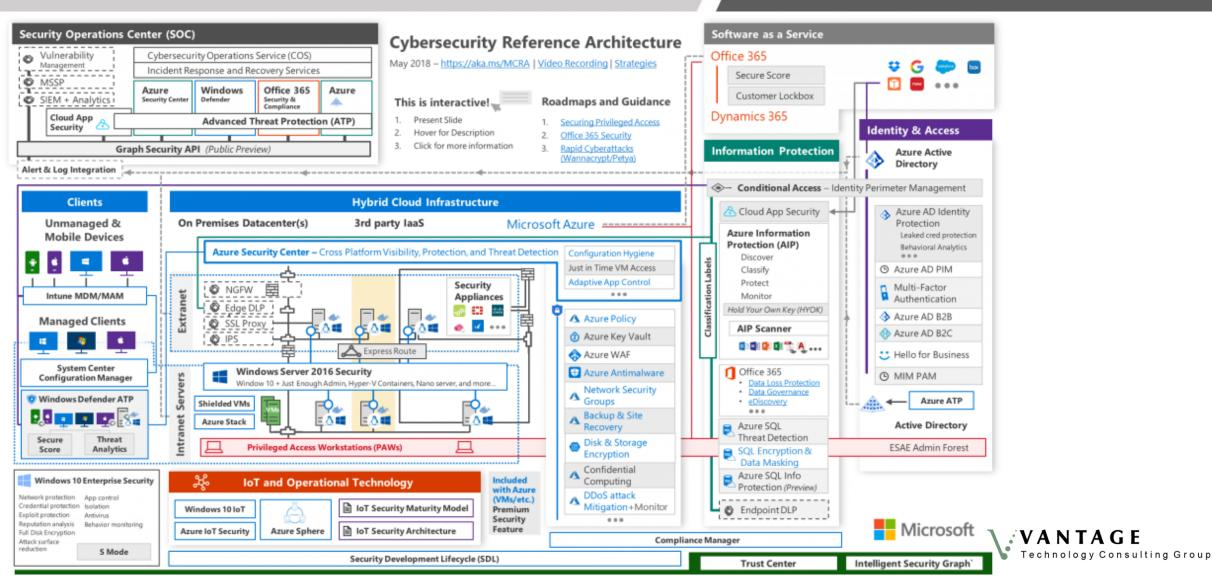
Security Program



Source: Information Systems Group Pty Limited. Reprinted with permission.



Security Program Technical Architecture



Simpler Way?

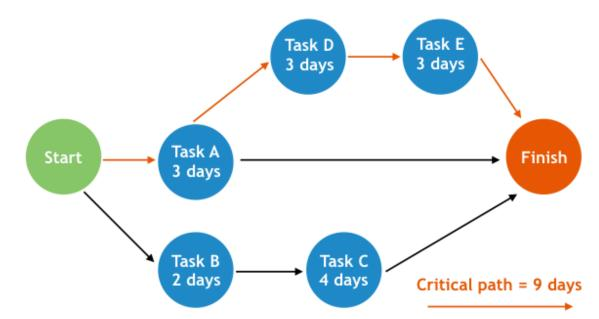
- Less complex
- More cost effective
- Easier to manage
- Easier to communicate
- Overall better results





Critical Path

- What is it?
 - The sequence of stages determining the minimum time needed for an operation, especially when analyzed on a computer for a large organization.
- Why is it useful?
 - Focuses efforts on important tasks in getting to desired results





Critical Path for Security

• Focus FOCUS • What you own • Identify COMMUNICATE **IDENTIFY** • Assets • Scan • Assets • Review • Logs • Results REMOVE SCAN • Accounts • Secure Remove Assets • Accounts SECURE REVIEW • Communicate



Focus

- Plan teams
- Review tools
- Setup 'sprint' standups
- Setup shared storage areas



- Setup time capture tools (spreadsheet)
- Identify and acknowledge areas that will not be perfect
- Identify the scope
 - Clearly identify what you will NOT be doing!
- Set goals
 - # of assets, % scanned,
 % of accounts removed
 VANTAGE

Identify

- Review sources of asset information
 - Scans
 - Network scans
 - Purchase requisitions
 - Logs
- Compile asset list
- Classify assets
 - Criticality versus data stored/transmitted
- Start with those that have high criticality and high risk data



Scan

Scan . . .

- For vulnerabilities
- For high risk data (PII, etc.)
- With AV and Malware tools
- The network for activity
- Accounts
 - how are they used
- For shared credentials? (same login two IP's maybe?)



Review

- Review all the results of scanning
- Spot check review logs of highest risk assets
- Spot check accounts with access to the highest risk assets



Secure

- Identify your border(s)
- Network IP ranges
- Cloud IP ranges
- If you have no firewall then plan for installation
- Review data in next sprint
- Verify firewall is protecting highest risk assets
 - Check rules
 - Test rules



Remove

- Assets/systems/endpoints not being used
- Question everything
 - "wait, what?"
- Remove data not being used
- Remove all access not being used
- Remove shared credentials
- Remove all deprecated accounts



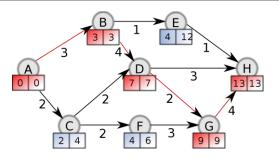
Communicate

- What level of effort was expended?
 - In hours days or weeks
- What was accomplished?
- Use visuals if possible, to communicate outcomes
- Try to report progress weekly simply



Critical Path Core Controls

- Asset Management
- Vulnerability Management
- Data Management
- Malware Management
- Secure Communications
- Access Control
- Log Monitoring





Asset Management

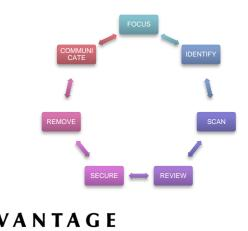
- Inventory Assets
 - Endpoints
 - Servers
- Applications (future)
- Cloud Services (future)

- Data
- Classify Assets
- Sources of data
 - Scanning tools
 - Purchase history



Vulnerability Management

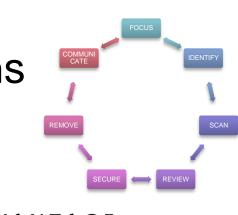
- Consistent Scanning of all servers
 - Focus on exploitable vulnerabilities
 - Servers and desktops/laptops
- Automatic patching
 - Tuesday Updates
 - Turned on by default



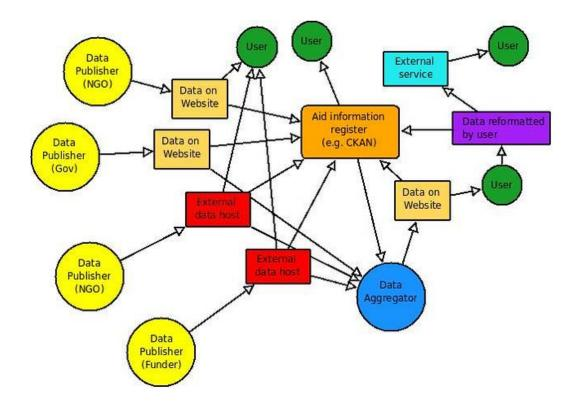
Data Management

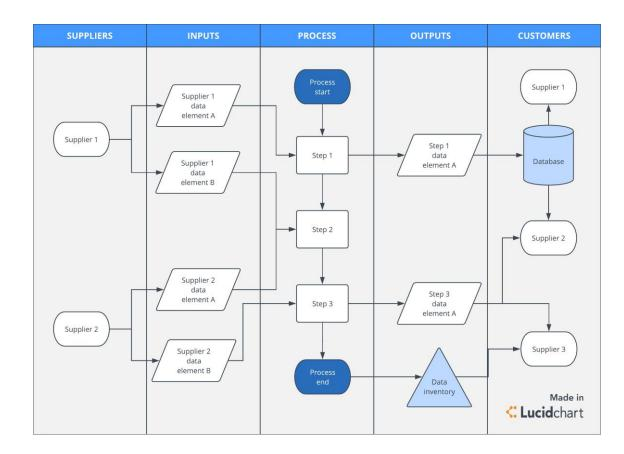
- Inventory data locations/flows
 Ma
- Classify data by risk
 - High
 - Medium
 - Low
 - Public (maybe)
 - 3-4 levels

- ws Map data flows
 - Applications
 - Discover "hidden" data
 - Scan for PII
 - Backups
 - Test assumptions



Data Flow Mapping Example

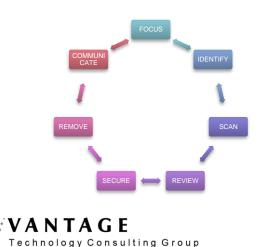






Malware Management

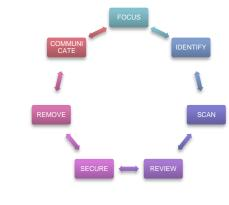
- Antivirus
 - Collect and review logs
 - How many infections are you getting?
 - How quickly is it being blocked/remediated?
- Malware Protection
 - Is there ransomware on your network?
 - Do you classify/analyze malware?



Secure Communications

- Protect the border
 - Border Firewalls
- Firewall/IDS on endpoints
 - Auto block
 - Review network communications from endpoints

- Email security
 - SPAM protection
 - Phishing Protection
 - Commercial works the best
 - DMARC



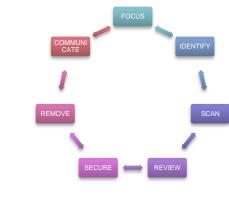
Access Management & Control

- Simplify Access
 - One Directory
- Protect high risk accounts
- Multi-factor
- Remove/Delete unused accounts



Log Review

- Consistent log review
- Start with something
 - 0% reviewed of 0 logs is still 0
- Identify key assets from inventory and begin with them
 - Is logging on?
 - Are the right fields being logged?
 - Can they be aggregated and reviewed?



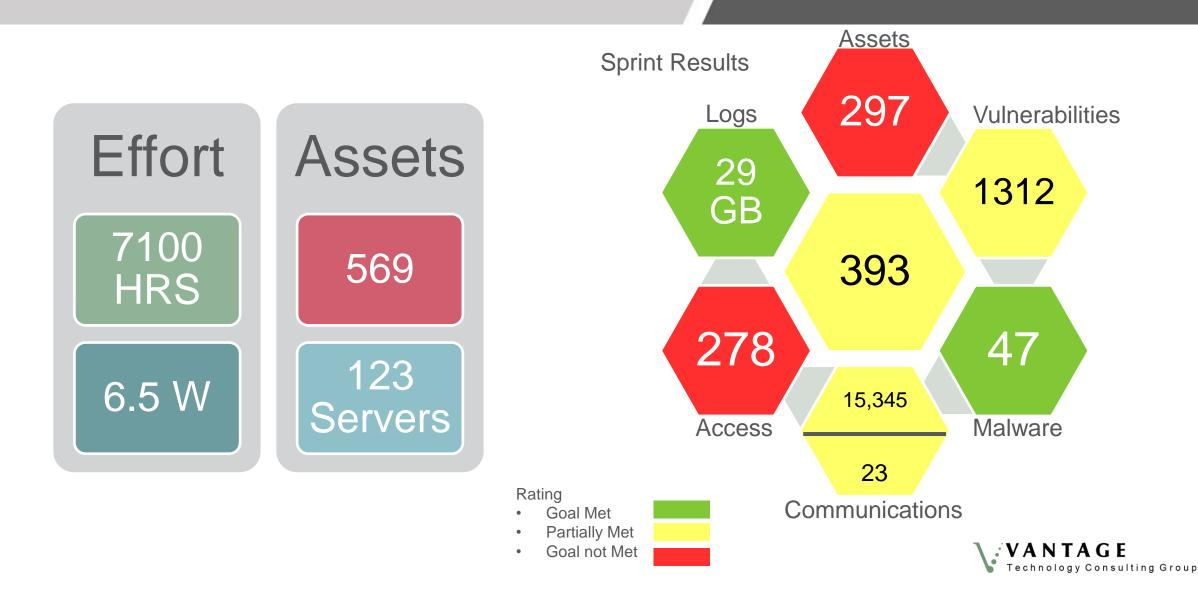
Secret Sauce

- Agile project based
 - Rinse and repeat
 - Complete focus for 6 week sprints
 - Daily or weekly standups
- Identify knowns and unknowns upfront
- Identify measures to gauge progress
- Communicate the plan
- Have a party (with food)





Communicate



Next Up

- Compliance (PCI, HIPAA etc.)
- BCP
- Wireless
- Mobile
- Application Security
- Cloud Security

- Risk Management
- Physical Security
- Data Governance
- Operational System Security
- IoT





Tools





Asset Management Tool Example

• https://snipeitapp.com/demo

*	Snipe-IT Den	סר		8 📼 🌢 e	Looku	p by Asset Tag	Q Create	e New 👻 🏳	Snipe E.	
All A	ssets							Custom E	xport Crea	ate Ne
Edit	Ŧ	Go					Search	2		Q
Showi	ng 1 to 20 of 1323	rows 20 - reco	rds per page				First Previous	1 2 3 4	5 Next	Last
	Device Image	Asset Tag	Serial	Model 🕴	Category 🍦	Status 🔶	Checked Out To 🕴 0	Checkin/Checkou	t Actions	
		1226076034	8b7908bb-1101-3b27-a3a1-86d5536e0854	Macbook Pro 13"	Laptops	Deployed	🛔 Joany Johns	Checkin	E	Û
		1486679526	49cd0487-0994-39d6-b967-b93f57a48982	2 Macbook Pro 13"	Laptops	Ready to Deploy	I	Checkout	名 🖊	Û
0		245034194	d593eabd-7ca2-355a-a28d-f21c4af7998a	Macbook Pro 13"	Laptops	Ready to Deploy	I	Checkout	(2)	Û
		496258772	71d5b81f-c5e8-3496-82d6-04684737842b	Macbook Pro 13"	Laptops	Pending	I	Checkout	E	Û
		550581255	dda1a103-1495-3c57-9ba3-9d5c5dc19c80	iPad Pro	Tablets	Ready to Deploy	I	Checkout	<u><u></u></u>	Û
0		409764030	9cf61544-f83f-3309-8dcc-6a9a389fd4e8	Macbook Pro 13"	Laptops	Ready to Deploy	I	Checkout	<u>4</u>	Û
		1029807931	4c2c77b7-340b-3a4b-98b6-ce9b1914f4c1	Macbook Pro 13"	Laptops	Ready to Deploy	I	Checkout	E	Û

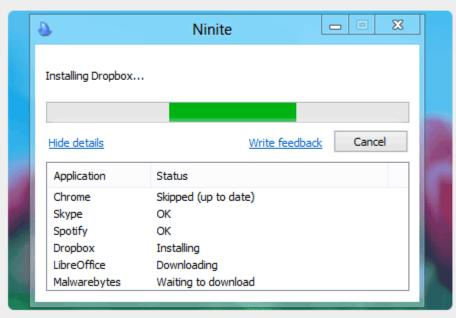


Patching

🌢 Ninite

Install and Update All Your Programs at Once

No toolbars. No clicking next. Just pick your apps and go.





Vulnerability Management Example

Open VAS

http://openvas.org/





Data Discovery

Open Source

- SENF https://github.com/utiso/senf
- ccsrch <u>https://sourceforge.net/projects/ccsrch/</u>
- Open DLP <u>https://code.google.com/archive/p/opendlp/</u>
- Powershell script <u>https://superwidgets.wordpress.com/2014/08/23/using-powershell-to-report-on-files-containing-pii-personally-identifiable-information/</u>
- Gliffy
- LibreDraw

Commercial

- Spirion
- Symantec
- SolarWinds



AV & Malware Tools

- MS Windows Defender
- Clam AV (Clam WIN) <u>https://www.clamav.net/</u>
- Immunet (CISCO Amp) <u>https://www.immunet.com/index</u>
- AVG*
- Panda*
- Bitdefender*
- Research test results <u>https://www.av-comparatives.org/</u>

* Free is not free – your data is the product



Cuckoo Sandbox

nsights		Cuckoo					
Cuckoo	Installation		SU	BMIT URLS/HASHES			
Version	2.0.4	SUBMIT A FILE FOR AN	SUBMIT A FILE FOR ANALYSIS				
Usage	statistics	1					
reported	68			di la construcción de la			
completed	0			Submit			
total	68			4-11-11-2011/2012/01/14/2			
running	0						
pending	0	 Drag your file into the left field or cl 	ick the icon to select a file.				
		FREE DISK SPACE	CPU LOAD	MEMORY USAGE NO DATA AVAJLABLE			
ecent analys	es			Show: 3 ×			
Date File		Package Score					



Secure Communciations

- Glasswire (\$) <u>https://www.glasswire.com/</u>
- pfSense <u>https://www.pfsense.org/</u>
- ClearOS <u>https://www.clearos.com/</u>
- Smoothwall <u>http://www.smoothwall.org/</u>
- VyOS <u>https://vyos.io/</u>
- DMARC
 - Fraudmarc CE <u>https://www.fraudmarc.com/fraudmarc-ce-open-source-dmarc/</u>
 - DMARC.org
 - Trusted Domain Project -

http://www.trusteddomain.org/opendmarc/



Glasswire

GlassWire ~	→ C × Firewall Alerts UPGRADE	GlassWire ~ Graph Usage Things Firewall Alerts	
All Apps Traffic	Month Week 24 Hours 3 Hours 5 Minutes	Firewall Profiles 🗸	200 MB
2 MB/s		Firewall OFF Click To Block	
		Apps Hosts VirusTotal	↓ ↑
		h Construction for the second	×
	L	host Process for Windows Services array602.prod.d:443 +11 more	175 B/s 52 B/s J
		👌 📄 Search and Cortana application 🛛 🗮 www.tm.f.prd.a:443 🛛 +8 more	<u>.</u>
(4) 🔛 🚺 (3)		👌 😻 Dropbox 📑 bolt-sjc.v.dropbo:443 +5 more	A
		h 🗊 Microsoft Teams 52.114.76.37:443 +2 more	A
😔 衝 7:59:00 AM 7:59:15 AM	7:59:30 AM 7:59:45 AM	h 🚺 Microsoft Office Click-to-Run (SxS) 🗮 prod.mrodevicem:443 +2 more	4
	•	h 💽 Microsoft Outlook 📒 40.97.116.82:443	
		api.box.com:443 +1 more	1 KB/s 481 B/s 🚄
7:55:00 AM 7:56:00 AM 7:57:00 AM	7:58:00 AM	bitwarden 2606:4700:20::6:443 +1 more	1
		V Kernel & System V 192 168 0 255-137	



pfSense

Statu	s: Dashbo	bard					0
Syste	m Information		٥×		Traffic Graphs		Ø-X
Name	e pl	sense.local			Current LAN Traff	fic	
Versi	ь	. 0-RC1 (i386) uilt on Sat Feb 26 16:00:1 ou are on the latest versio			In 1.43 Mbps Out 25.18 Mbps	,2/20/2011 11:02:074 Switch in Britony, AutorScale (apr) Graph shows last 12	LAN 30 Mbps
Platf	orm pf	Sense		1			MMM
CPU	lype Ir	itel(R) Pentium(R) 4 CPU 2	2.40GHz				J. W
Uptir	ne 5	days, 19:06					10.Mbps
Curre	ent _W	'ed Mar 30 10:32:06 CDT	2011			AAA	
DNS		08.67.222.222 08.67.220.220			Current WAN Trai	ffic gayabii ii:02:12 Swith in betes, A Autoteale (up)	U WAN
Last	config _W ge	/ed Mar 30 8:38:51 CDT 2	011		Out 1Mbps	Graph shows last 12	15 Mbps
State		478/197000 now states					10 Mpp s
MBUI	Usage 5	33 /780					5 Mbps
CPU	usage (I	Jpdating in 10 second	5)			hA_	
Memusag		1%		1	Current OPT1 Tra	affic gayann magan Swidhin Swass	OPT1
SWA	P usage	%		1	Out 305 Kbps	AutoBanda (up) Graph shows last 12	
Disk	usage 2	%					Mamp
Interl	aces		Ξ×			1	5.Mbps
	AN	192.168.10.254	1000baseT <full- duplex ></full- 				6



ClearOS

○ ←

. nttps.//themedevel.clearos.co	om:1501/app/network_report/iface/index/eth0	
clear 05	DASHBOARD ARKETPLACE SUPPORT	ROOT
Network Repo	Ort • Interface - eth0	
earch Q	The Network Report provides network throughput information on all your network interfaces.	
Cloud		
Gateway	Interface - eth0 Home Reports	
Server	Received 600 Welcome to the Home Rep Transmitted 400 These reports are designed	to be
Network	200 Filter	
System	12/01 12/01 12/01 12/01 12/01 12/01 12/01 12/01 12/01 12/01 12/01 Range Today 0000 0200 0400 0600 0800 1000 12/00 14/00 1600 Reports	\$
Reports	00:00 02:00 04:00 06:00 08:00 10:00 12:00 14:00 16:00 - Overview - Interface - eth0	
Network	Report Data	
	Show 50 ¢ Rows	
System		

VANTAGE Technology Consulting Group

Smoothwall

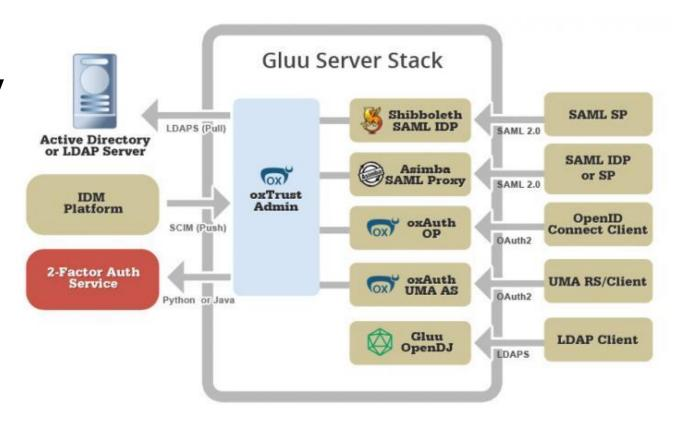
		_		Control #	About Servic	es Netw	orking V	PN Logs		press
	- And			Control	about Scivic	C3 HCIA	orking v	rn Loga	Tools	shutdown he
						-				
itus	advanced	traffic gr	aphs	bandwidth bars	traffic mo	onitor	my smoo	othwall		
		Pertine	ent informal	tion about your Smooth	nie, current conf	iguration an	d resource	usage.		
Merno	אחר					-	1			
			~							
			Total	Used Free		Used %			Buffers	
				64712K 192112K	2.5%			OK	23440K	26560K
		Swap:	257032	0K 257032K	0%				1	
		Total:	513856	64712K 449144K	12%					
Disk u	isage:									
	Filesystem			oint Size	Used	Available		Use	:d %	
	/dev/hda4	7		5.1G	186M	4.7G	4%			
	/dev/hdal	/boot		20M	3.6M	16M	19	*		
	/dev/hda3	/v	ar/log	2.6G	ззм	2.4G	28			
Inode	usage:									
	Filesystem	Mount p	oint	INodes	Used		Free		Used %	
	/dev/hda4	1		675840	27507		648333	5%		
	/dev/hdal	/boot		2616	20		2596	18		
	/dev/hda3	/var/lo	g	338944	34		338910	1%		
Uptim	e and users:		15:	22:15, up 5:54, 0 users	s, load average:	0.00, 0.00,	0.00			
	User	TTY		Login time	ldle	JCP	U	PCPU	W	/hat
Interf	aces:									
				ethi	0 (Green)					
	IP Address:		192.1	168.72.141	92.168.72.2	255				
					Broadcas					

tem	web proxy	firev	wall	ids i	nstant messag	jes	email					
	Chr		ottomatoo		o ugur potugork f	from	outside hosts. Conn	octione I	icted here have he		lookod	
	Che	sok logs for	attempted	access i	o your network i	rom	outside nosts. Conin	ections i	ISLEG HELE HAVE DE	en b	IUCKEU.	
Setting	s:			7							_	_
Month:		July	-]	Day:		31 💌			U	odate	Export
											10	
Log:												
Тіп	ne In	» Out			Source		Src Port		Destination		De	st Port
12:27	':36 et	:h0 » -	UDP		02.97.238.202	Ŧ	49987		82.69.176.148	*	1027	
12:29	9:47 et	:h0 » -	TCP	Π ε	2.9.212.160	Ŧ	3706		82.69.176.151	*	2967	
12:29	9:50 et	:h0 » -	TCP	🗆 🗆 e	2.9.212.160	*	3706		82.69.176.151	-	2967	
12:32	2:55 et	:h0 » -	UDP		21.208.208.90	*	36877		82.69.176.148	*	1026	
12:32	2:55 et	:h0 » -	UDP		21.208.208.90	*	36877		82.69.176.148	*	1027	
12:32	2:55 et	:h0 » -	UDP		21.208.208.90	-	36877		82.69.176.151	-	1026	
12:32	2:55 et	:h0 » -	UDP		21.208.208.90	*	36877		82.69.176.151	*	1027	
12:37	':54 et	:h0 » -	UDP		12.23.6.163	Ŧ	53(DOMAIN)		82.69.176.148	Ŧ	32768	
12:43	338 et	:h0 » -	UDP	🗆 🗆 1	64.210.120.191	Ŧ	30593		82.69.176.148	-	1026	
12:43	3:38 et	:h0 » -	UDP	□ 1	64.210.120.191	*	30596		82.69.176.151	*	1026	
12:49):15 et	:h0 » -	TCP	Π a	2.246.144.203	•	2381		82.69.176.148	-	445(MICR	OSOFT-DS)
12:49):18 et	:h0 » -	TCP	🗆 🗆 e	2.246.144.203	Ŧ	2381		82.69.176.148	-	445(MICR	OSOFT-DS)
12:51	:44 et	:h0 » -	TCP	Π ε	2.240.62.74	•	2032		82.69.176.148	*	445(MICR	OSOFT-DS)
12:51	:47 et	:h0 » -	TCP	П в	2.240.62.74	Ŧ	2032		82.69.176.148	-	445(MICR	OSOFT-DS)
12:55	5:30 eth1	1 » eth0	UDP	1	92.168.72.16	-	137(NETBIOS-NS)		192.168.110.110	*	137(NETB	IOS-NS)
12:55	5:36 eth1	1 » eth0	UDP	1	92.168.72.16	Ŧ	137(NETBIOS-NS)		192.168.110.110		137(NETB	IOS-NS)
12:55	5:41 eth1	1 » eth0	UDP		92.168.72.16	*	137(NETBIOS-NS)		192.168.110.110	*	137(NETB	IOS-NS)
12:55	5:46 eth1	1 » eth0	UDP	1	92.168.72.16	*	137(NETBIOS-NS)		192.168.110.110	*	137(NETB	IOS-NS)
									Lookup		Add to II	P block list



Access Management Tools (open)

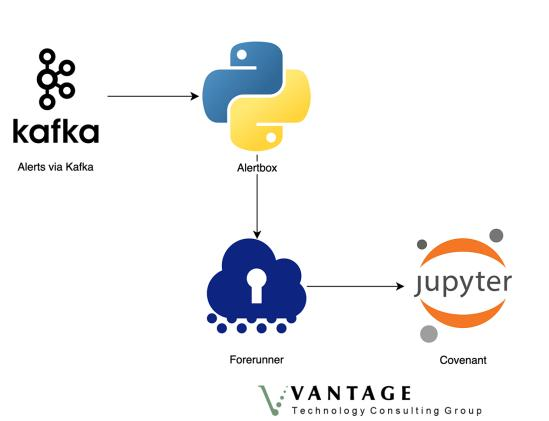
- gluu Identity Server
- Oxpush (multifactor)
- Azure Active Directory



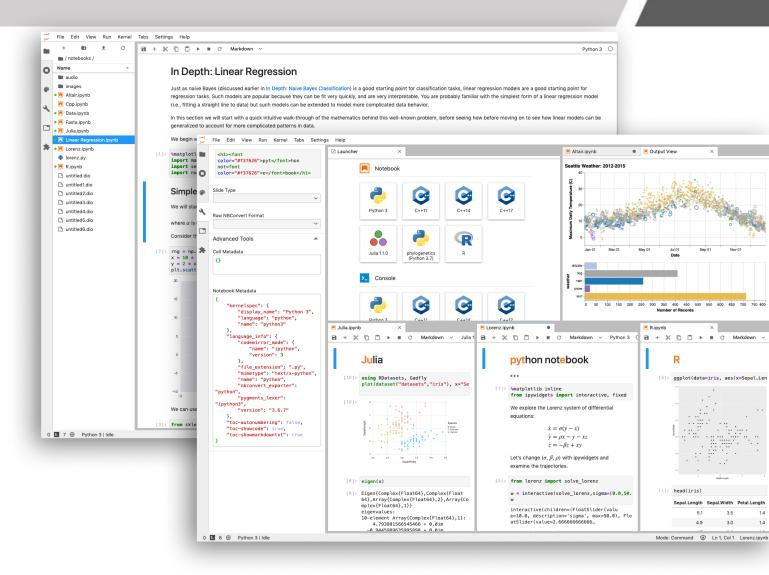


Log Tools

- Kafka https://kafka.apache.org/
- Jupyter- <u>https://jupyter.org/</u>
- Graylog
- Elastic Stack (ELK)
- syslog

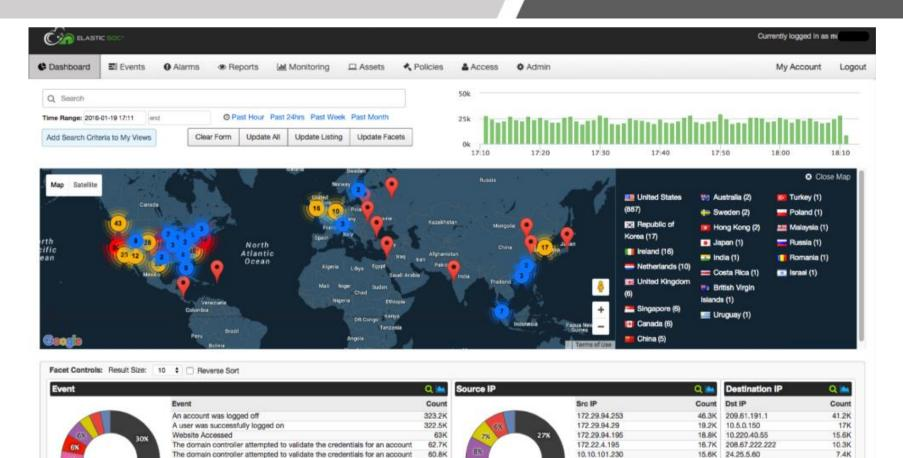


Jupyter





elastic



59.8K

59.2K

40.4K

39.8K

35.6K

10%

An account failed to log on

Special privileges assigned to new logon

Connection Closed

URL Traffic Allowed

Connection Opened



6.3K

6K

4.2K

3.9K

4K

14.3K 192.168.1.241

13.1K 172.16.10.44

11.8K 172.16.10.43

7K 10.10.200.1

11.2K 10.2.13.42

10.10.200.1

10.10.0.17

10.2.17.30

192.168.1.248

10.11.1.190

Example

	Project Start:		/9/2018	0.00					 	10		 •		 •	May 14, 2018						. 04	2010			. 0.0	2015	
t i	Display Week:	1		9, 201			5, 2018 3 19 20	21.22	23, 20		Apr 30		May 7		1.2 1				0.20		y 21, :		16 D7		y 28, 1		
TASK	PROGRESS	START	END		F S			s s			T W	F S	т	F S		и т		F		<u>м</u> т		4 23 A		м т			s
Asset Management																											
Identify ITS Servers & WebApps	100%	4/9/18	5/11/18																								
Develop Data Standards, Training, and User Guide for Asset Library	100%																										
Asset Library data quality management	25%	4/9/18	9/30/18																								
Application Security																											
Identify and assign risk to ITS web sites	90%	4/9/18	5/31/18																								
Perform web app scans of High Risk assets	25%	4/9/18	8/20/18																								
Vulnerability Management																											
Identify high impact vulnerabilities - Project Adobe	100%	4/9/18	5/11/18																								
Identify high impact vulnerabilities - Project Java	25%	5/7/18	6/15/18																								
Identify and add ITS servers into the Vulnerability Management scanning process	31%	4/9/18	10/31/18																								
Network Security																											
Identify key edge protection points for ITS assets	90%	4/9/18	6/1/18																								
Web Application Firewall																											
Identify ITS web apps that need to go behind the F5	75%	4/23/18	6/1/18																								
Build framework and train personnel	30%	4/23/18	8/7/18																								
Authentication and Provisioning																											
Identify and standardize ITS services' authentication process	10%	5/14/18	7/31/18																								
Logging and SIEM																											
Build consolidated framework	50%	4/9/18	7/2/18																								
Investigate new solutions for log retention	50%	4/30/18	6/22/18																								
Identify and remediate systems not sending I	01 25%	4/9/18	10/12/18																								
Identify correct logs are being ingested	40%	4/9/18	8/10/18																								





- A seventeen year old Technology Consulting Firm with offices in New York, Boston, Los Angeles and San Francisco.
- We have a forward looking vision coupled with an attention to detail.
- We look for opportunities for integration between technologies, systems and applications.
- We avoid "technology for technology's sake" by looking for value in the systems we design.
- We speak the language of our clients to match expectations with project deliverables.

VANTAGE TECHNOLOGY CONSULTING GROUP



VANTAGE TECHNOLOGY SERVICES

VANTAGE



Assistance

